EM-3432 COVID-19 Messaging

The State of Florida received an Emergency Declaration due to the ongoing Coronavirus Disease 2019 (COVID-19) on March 13, 2020. All counties have been designated for Category B (emergency protective measures) under the Public Assistance (PA) program.

To begin the first step of PA program participation, all applicants must complete a Request for Public Assistance (RPA); RPA's are now accepted through www.FloridaPA.org.

Applicants can submit a RPA by clicking the EM-3432 COVID-19 APPLY NOW banner on the www.FloridaPA.org homepage. Every applicant within the designated area will need to submit a RPA for this specific disaster in order to pursue funding under FEMA's PA grant.

The deadline for RPA submission is April 12, 2020.

if you require technical assistance throughout the application process, please email RPA.Help@em.myflorida.

If you are experiencing issues with your www.FloridaPA.org account, please contact FDEM Recovery Systems Administrator David Solomon at David.Solomon@em.myflorida.com or at (850) 815-4462.

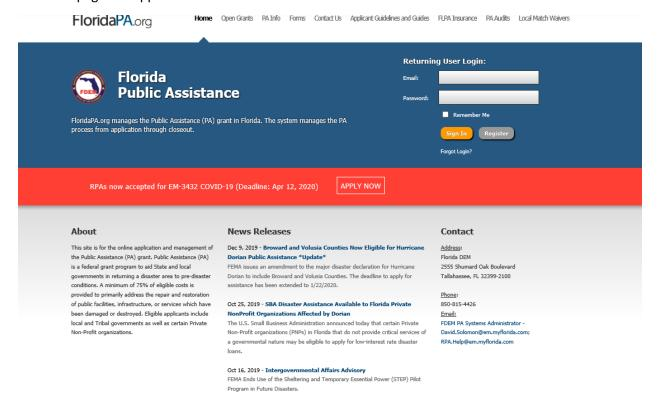
REQUEST FOR PUBLIC ASSISTANCE (RPA) GUIDANCE

Please see the step-by-step guide for completing your entity's Request for Public Assistance.

GENERAL GUIDANCE:

Enter the www.FloridaPA.org website.

The main page will appear.

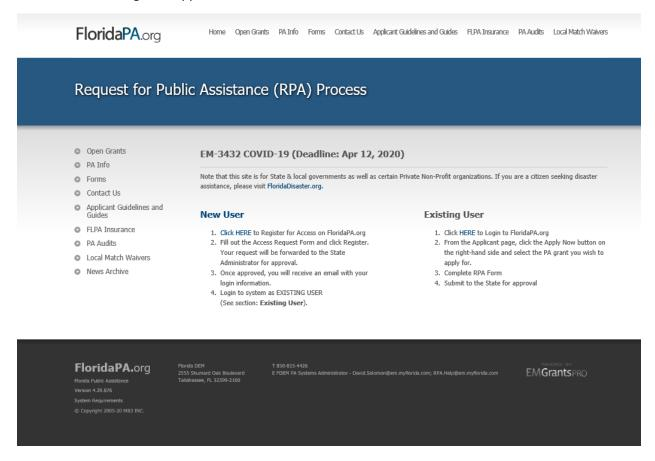


Click the "APPLY NOW" Banner

RPAs now accepted for EM-3432 COVID-19 (Deadline: Apr 12, 2020)

APPLY NOW

The RPA Process Page will appear



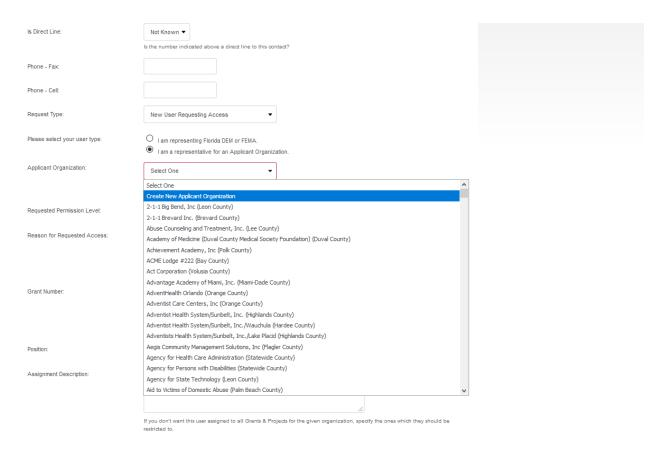
INSTRUCTIONS FOR NEW USERS:

If you are a new user to www.FloridaPA.org, Click the "Click Here" link under the New User Header.

New User

- 1. Click HERE to Register for Access on FloridaPA.org
- Fill out the Access Request Form and click Register. Your request will be forwarded to the State Administrator for approval.
- Once approved, you will receive an email with your login information.
- Login to system as EXISTING USER (See section: Existing User).

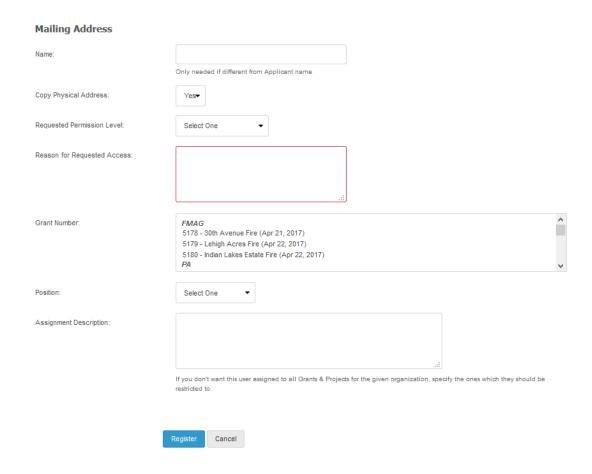
The Registration Page will appear



When you reach "Select User Type," leave the selection for "I am a representative for an Applicant Organization" checked. Select "Create New Applicant Organization" from the dropdown select. This will populate a number of new required fields that will need to be completed.

Enter your organization's name, county, and classification. If your entity is a Private Non-Profit, please indicate using the drop down select.

If you know your FEIN (Federal Identification Number) and DUNS (Data Universal Numbering System) numbers, please enter them before proceeding. If you are uncertain of these numbers, enter a placeholder and continue with the application.



After you have entered the information from your organization, complete the fields under the "Mailing Address" header.

In the "Reason for Requested Access" field, enter that you are a new user in www.FloridaPA.org and that you are filing your RPA.

In the "Grant Number" field, use the dropdown to select the Grant Number for which you are applying for assistance. For COVID-19, click the Grant Number: EM-3432.

In the "Position" field, select which title is most relevant to your work in www.FloridaPA.org. If you are the main person working in www.FloridaPA.org, "Primary" is a good choice. If you have signing authority for your organization in executing agreements, select "Authorized User." For other users, please select either "Alternate" or "Other."

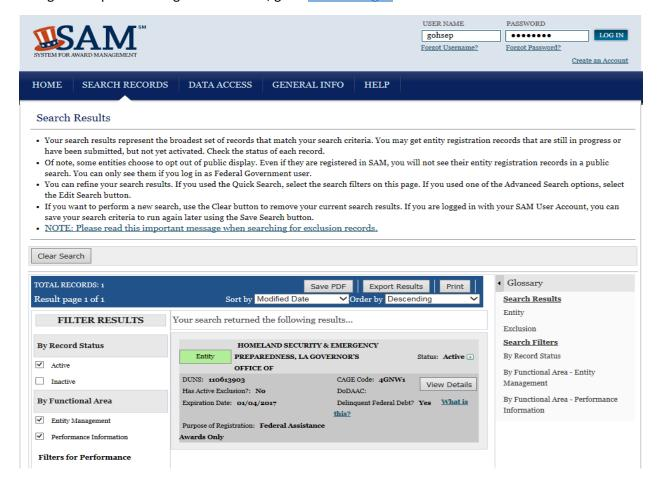
*Please note, there are no functional differences between these titles. These titles are used when FDEM contacts your entity for required documentation or other correspondence. Each account may have the following: 1 Authorized User, 1 Primary, 4 Alternates, and unlimited Other.

After this is complete, you have successfully registered as a user in www.FloridaPA.org.

All Applicants must obtain a DUNS and enter it in their RPA Applications.

If you are a previous applicant, you may already have this number entered in www.FloridaPA.org. A DUNS number identifies your organization; it is how the Federal Government tracks grant funds. DUNS numbers are issued by Dunn and Bradstreet INC. To get a DUNS Number or confirm the correct DUNS Number, call (866) 705-5711.

Once you have obtained a DUNS number, you must register with www.sam.gov; Registration with sam.gov is required. To register with SAM, go to www.sam.gov.



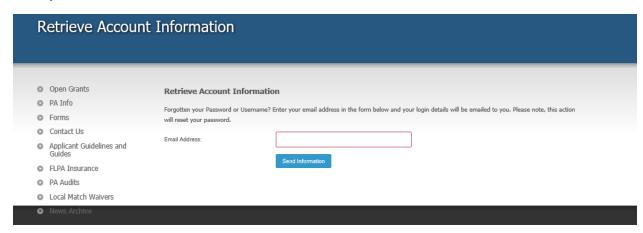
Create a user ID and password to begin. If you have any issues or questions with this process, email RPA.help@em.myflorida.com.

After your registration is complete, click "Register" at the bottom of the page. FDEM will review your information and set up an account for you and your organization. Within the next day, you will receive your login information in your email, your username will be the email you indicated on your registration. Once you receive this email, follow the prompts to login to your account.

If you are an Existing User who has forgotten your password, click "Forgot Login" under the "Returning User Login" at the top of the www.FloridaPA.org main page.



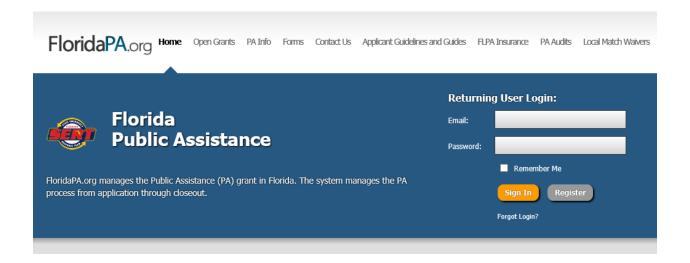
Enter your email address and click "Send Information."



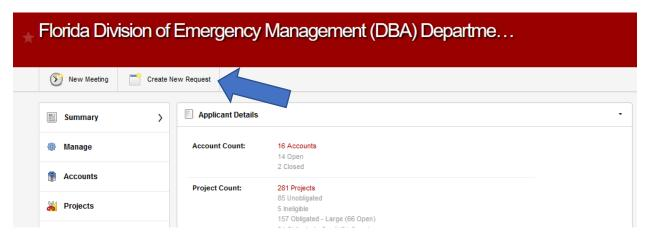
You will receive an email to reset your password.

INSTRUCTIONS FOR EXISTING USERS:

Sign into your account on the www.FloridaPA.org main page.

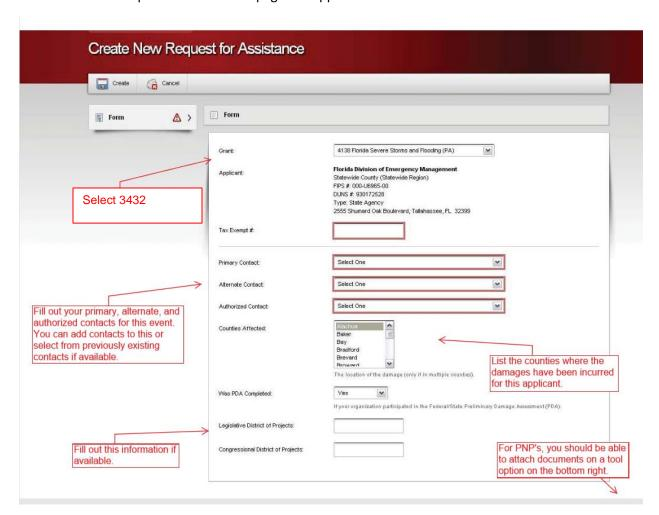


Click on the "Create New Request."



Select "New Public Assistance Request."

The Create New Request for Assistance page will appear.



For Private Non-Profit Organizations, you must submit supporting documenttion with your application.

Follow the prompts givent to you on the application and answer the questions to the best of your ability. FDEM will reach out to you regarding any furthe documentation requirements before submitting your application to FEMA.

